Levelling up needs to start closer to home

As the Government announced their plans to "level up" across the UK many will focus on the North-South divide. But, as More Metrics data shows, there is much to do to level up within towns, cities and regions up and down the country where only a few miles difference can show a huge disparity in quality of life.

Key findings

- Data shows there is a need for levelling up within cities up and down the UK.
- Attitudes and desire to address the disparities varies widely across the UK.

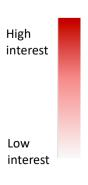
This summary uses a small selection of variables from More Metrics data. Local area data is provided at a variety of geographical areas, including Parliamentary Constituency level, Ward and intermediate groupings of postcodes. All data can be accessed by postcode. Here we have used:

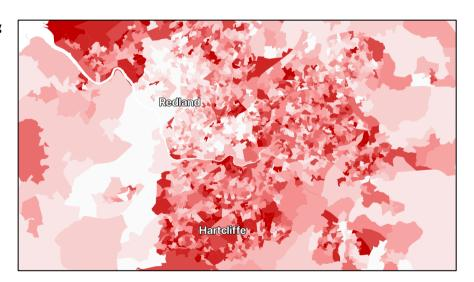
- **High-earner income** The amount the top 1% of earners in a parliamentary constituency modelled as earning over per week in 2019.
- **Life expectancy** The difference between the resident's life expectancy and the whole population's life expectancy.
- "Support Better Benefits and Low Pay" The GeoSociety percentile (1 low to 100 high) modelled from petition data, used to determine local concern about issues of pay and benefits.

Bristol

Area (Constituency)	Higher earner Min per week	Life expectancy	Support Better Benefits and Low Pay		
Redland BS6 6QT	£2,292 pw	Positive at all ages	27 from 100		
(Bristol West)	In the top 150 constituencies	Life expectancy is nearly 5 years for younger lives	Low concern for improved pay and benefits.		
	People within this area are generally living quite comfortably.				
Hartcliffe BS13 OAX	£1,267 pw	Below expected for all	69 from 100		
(Bristol South)	In the bottom 50 constituencies	adults	A higher concern for improving incomes		
	Despite being just 6 miles from Redland there is a much lower incomes and life expectancies.				

Interest in Supporting Better Benefits and Improving Low Pay

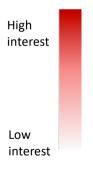


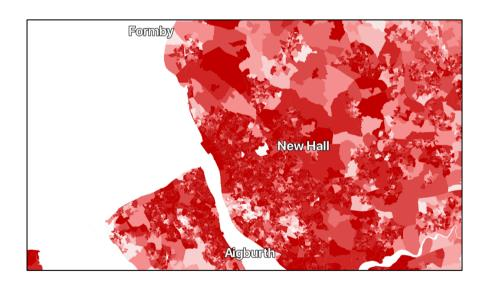


Liverpool

Area	Higher earner	Life expectancy	Support Better Benefits	
(Constituency)	Min per week		and Low Pay	
Formby L37 1LR	£1,685 pw	Positive at all ages	13 from 100	
(Sefton Central)	In the bottom half of constituencies	Mortality lower than national average	Low concern for improved pay and benefits.	
	The best mortality expectations of the three areas, despite a moderate income, which may explain the relatively low interest in improving benefits.			
Aigburth L19 3QY	£2,113 pw	Varying by age, but	93 from 100	
(Liverpool Riverside)	In the top 200 constituencies	generally positive	A very high concern for improving incomes	
	Despite good wealth and health measures they are part of the Liverpudlian willingness to vocalise deserving causes.			
New Hall L10 4UU	£1,246 pw	Below average at most	97 from 100	
(Liverpool Walton)	In the bottom 40 constituencies	ages Mortality up to 156% of the national average	An extremely high concern for improving incomes	
	One of the most deserving causes, in need of support and levelling up. Despite being within 12 miles of the other locations.			

Interest in Supporting Better Benefits and Improving Low Pay

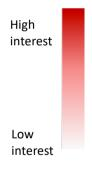


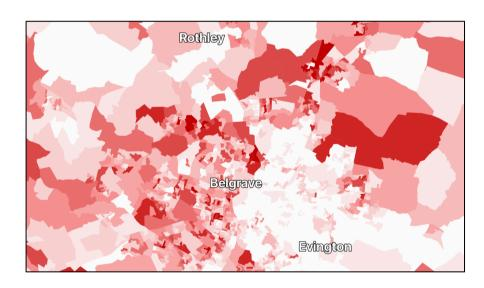


Leicester

Area (Constituency)	Higher earner Min per week	Life expectancy	Support Better Benefits and Low Pay	
Rothley LE7 7LE	£1,914 pw	Positive at all ages	5 from 100	
(Charnwood)	In the top half of constituencies	Life expectancy up to 5 years higher than average	Relatively little concern for improved pay and benefits.	
	Showing as overall healthy andcomfortable.			
Evington LE5 5PF	£1,808 pw	Close to national	4 from 100	
(Leicester South)	Also in the top half of constituencies	averages	Relatively even lower concern for improving incomes	
	Aloo positive, although like Rothley within 10 miles of the much poorer Belgrave area.			
Belgrave LE4 5BG	£1,078 pw	Poorer life expectancy	9 from 100	
(Leicester East)	4 th lowest constituency	Overall a year less than the national average	Also voicing little concern	
	In significant need of support and levelling up. Achieving this may be hampered by a low willingness to vocalise these concerns, for example through the petitions process.			

Interest in Supporting Better Benefits and Improving Low Pay





Conclusion

Levelling up is a key issue, because without it parts of the country will be left behind and there will be economic disparities between different areas. It can be seen that levelling up is an important local issue as well as a national issue, and More Metrics has the local area data to highlight this and help to know the locations of these local areas.

Get access to our data

Contact: Dave Edmonds E: <u>dave.edmonds@moremetrics.co.uk</u>