Solid State Logic

SSL CONNEX




Quick Start Guide





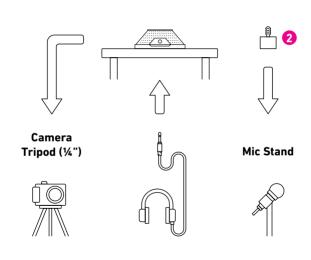
In The Box



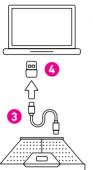
Features

- Quad microphone array for recording and video conferencing applications
- · Optimised signal processing modes
- · Automatic smart mixer for group calls
- High quality headphone output with mic loopback option for ambient monitoring
- Touch-sensitive controls to adjust headphone level and mute the mic
- Push To Talk and Cough Switch modes
- Multichannel outputs for stereo and immersive recordings
- ¼" threaded base and thread adapter for flexible mounting options

Setting Up



USB Connection



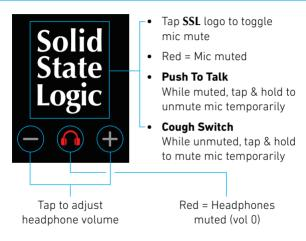
Apple OSx 10.14 (Mojave) or later. Microsoft Windows 10 or later*



Solo/Group Modes - Ch 1 & 2 : Dual Mono
Vocal/Music Modes - Ch 1 & 2 : Stereo
Ch 3 - 6 : Discrete mics (refer to User Guide)*

*Visit solidstatelogic.com/support for multichannel Windows drivers

Controls



*Warning:

Placing headphones near mic while loopback mode is active may cause feedback.

Settings & Audio Modes

- Hold & + buttons for 2s to enter setup
- SSL logo pulses when in setup mode
- Audio Mode: Tap SSL logo to change mode.
 Logo colour indicates selection:
 - Solo (directional; e.g. conf. calls, podcasting)
 - Group (e.g. round table, multiple directions)
 - Vocal (e.g. recording singing, narration)
 - Music (e.g. recording loud sources)
- Loopback mode*: Tap / + buttons to adjust level of mic signal fed back to headphone output (Off/Low/Med/High)
- Hold & + buttons to exit setup

Troubleshooting and FAQs

Visit the Solid State Logic Help Centre to check compatibility with your system and find answers to your questions.

www.solidstatelogic.com/support



Scan QR code on unit for full product details www.solidstatelogic.com/SSLConnex