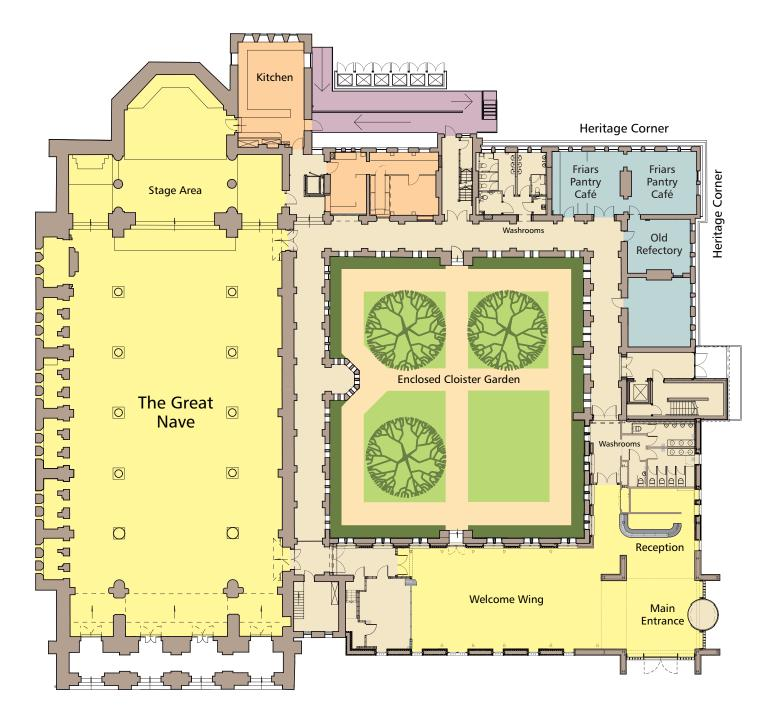
# Monastery Ground Floor Plan





## **Meeting & Function Rooms**

## **The Great Nave**

722 sq m (38 x 19 x 45m) (450 delegates on round tables of 10 or 650 theatre style)

## Stage Area

46.5 sq m (9.7 x 4.8m)

#### **Welcome Wing**

171 sq m (19 x 9m) (100 delegates on round tables of 10 or 164 theatre style)

#### **Cloister Garden**

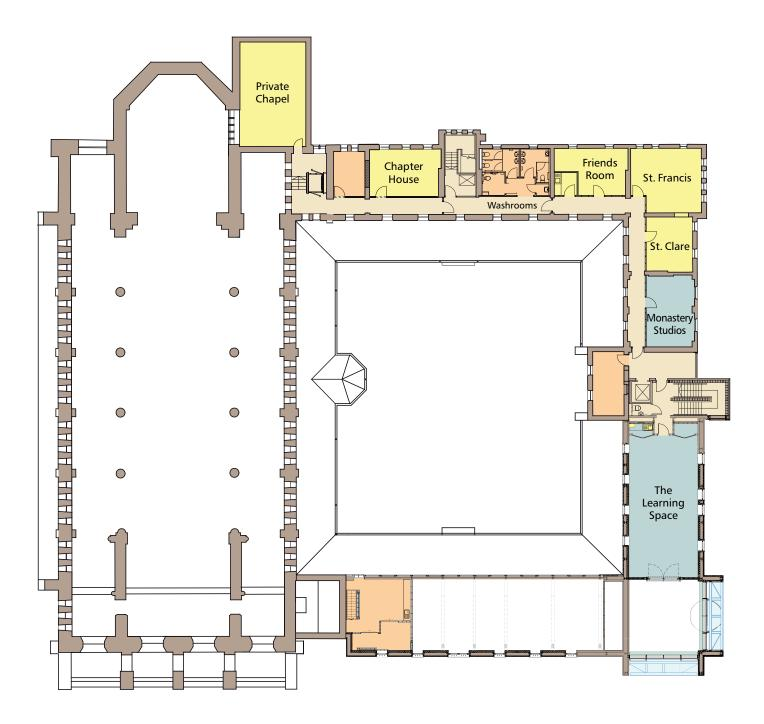
500 sq m (25 x 20m)

Dimensions (LxWxH) in metres



# Monastery First Floor Plan





## **Meeting & Function Rooms**

## **Private Chapel**

59.8 sq m (9.2 x 6.5 x 9) up to 70 delegates theatre style or 40 delegates on round tables of 10)

#### **Chapter House**

23.52 sq m (5.6 x 4.2 x 3) (14 boardroom style or 20 theatre style)

## St. Francis

33.55 sq m (6.1 x 5.5 x 3) (16 boardroom style or 30 theatre style)

#### St. Clare

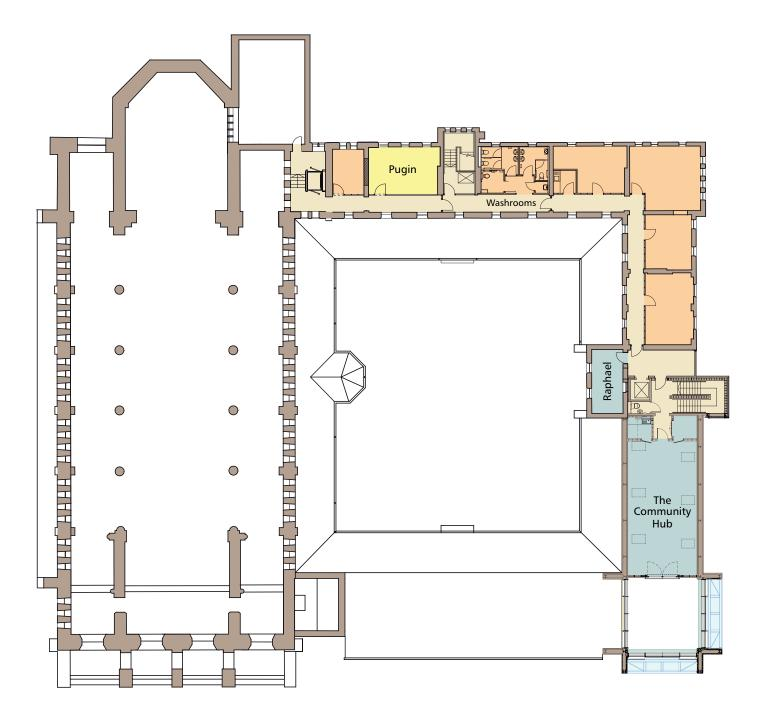
16.72 sq m (4.4 x 3.8 x 3) (8 boardroom style)

Dimensions (LxWxH) in metres



# Monastery Second Floor Plan





# **Meeting & Function Rooms**

## Pugin

35.34 sq m (6.2 x 5.7 x 3) (16 boardroom style or 40 theatre style)

Dimensions (LxWxH) in metres

